


SNIPER HD



SNIPER HD FEATURES



SNIPER 240-HD SNIPER 260-HD

SNIPER 280-HD

SNIPER 300-HD

HP
TRACTOR HP
80hp (60kW)
90hp (67kW)

540 1000 PTO SPEED 540/1000rpm 540/1000rpm 540/1000rpm 540/1000rpm TRANSPORT WIDTH 2.62m (8' 7") 2.82m (9' 3") 3.00m (9' 10") 3.19m (10' 6")



CUTTING WIDTH 2.40m (7' 10") 2.60m (8' 6") 2.80m (9' 2") 3.00m (9' 10")

*	‡
NO. OF FLAILS	CUTTING HEIGHT
32	10mm - 35mm (0.4" - 1.4")
32	10mm - 35mm (0.4" - 1.4")
36	10mm - 35mm (0.4" - 1.4")
40	10mm - 35mm (0.4" - 1.4")
	32 32 36

UNIT OPTIONS



90hp (67kW)

100hp (75kW)







MULTI-TERRAIN, HEAVY DUTY FLAIL



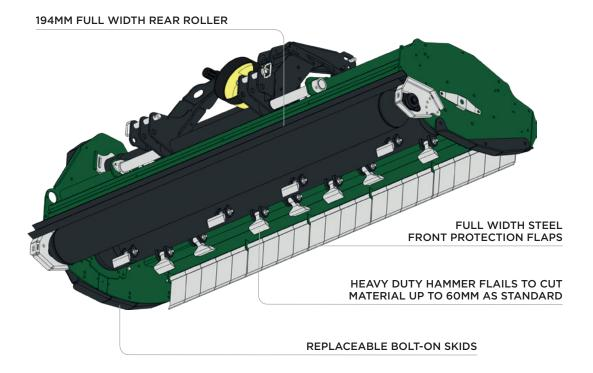












The Sniper HD flail mower is designed for agricultural and municipal use giving a high quality and consistent cut in material up to 60mm. It is the perfect choice for intense farmers and professional operators such as contractors and local authorities.

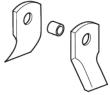
This robust machine features heavy duty hammer flails fitted in a double helical pattern on an electronically balanced rotor mounted on enclosed, self-aligning bearings. Belt drive gives reliable power transmission and a 194mm full width self-cleaning rear roller with scraper and rubber flap will ensure a quality cut and well distributed finish.

The Sniper HD range is available in a choice of working widths between 2.4 and 3.0 metres with operating flexibility offered by a 400mm hydraulic side shift that allows work around trees and other obstructions. The machine can also be front or rear mounted thanks to a reversible headstock.



FLAIL OPTIONS





HAMMER

BACK-TO-BACK (OPTION)

STANDARD SPECIFICATION	SNIPER 240-HD	SNIPER 260-HD	SNIPER 280-HD	SNIPER 300-HD
Machine weight	905kg (1995lbs)	935kg (2061lbs)	990kg (2183lbs)	1025kg (2260lbs)
Hitch	Cat 2 with floating clevis top link			
Hitch position	Front and rear mount			
Cutting width	2.40m (7' 10")	2.60m (8' 6")	2.80m (9' 2")	3.00m (9' 10")
Overall width	2.62m (8' 7")	2.82m (9' 3")	3.00m (9' 10")	3.19m (10' 6")
Overall length	1.15m (3' 9")	1.15m (3' 9")	1.15m (3' 9")	1.15m (3' 9")
Cowl height	540mm (1' 10")	540mm (1' 10")	540mm (1' 10")	540mm (1' 10")
Cutting height	10mm - 35mm (0.4" - 1.4")			
Cutting capacity	60mm (2.4")	60mm (2.4")	60mm (2.4")	60mm (2.4")
Maximum offset distance (hydraulic)	400mm (1' 4")	400mm (1' 4")	400mm (1' 4")	400mm (1' 4")
Recommended tractor HP	80hp (60kW)	90hp (67kW)	90hp (67kW)	100hp (75kW)
Power take-off speed	540/1000rpm	540/1000rpm	540/1000rpm	540/1000rpm
Gearbox	Cast iron housing with integrated enclosed connecting shaft	Cast iron housing with integrated enclosed connecting shaft	Cast iron housing with integrated enclosed connecting shaft	Cast iron housing with integrated enclosed connecting shaft
Input shaft	1-3/8" Z6	1-3/8" Z6	1-3/8" Z6	1-3/8" Z6
Gearbox lubricant	EP80-90W or GL-4 / GL-5 oil			
Gearbox oil capacity	1.5 litres (2.6 pints)			
Cowl construction	All welded construction	All welded construction	All welded construction	All welded construction
Skid construction	Replaceable bolt-on skid	Replaceable bolt-on skid	Replaceable bolt-on skid	Replaceable bolt-on skid
Flail	Heavy-duty hammer flail	Heavy-duty hammer flail	Heavy-duty hammer flail	Heavy-duty hammer flail
Flail quantity	32	32	36	40
Flail tip speed	54m/s (10629 fpm)	54m/s (10629 fpm)	54m/s (10629 fpm)	54m/s (10629 fpm)
Rotor diameter	219mm (8.6")	219mm (8.6")	219mm (8.6")	219mm (8.6")
Roller diameter	194mm (7.6")	194mm (7.6")	194mm (7.6")	194mm (7.6")
Number of belts	5	6	6	6





